

### PALLA

Mouth-blown opal glass luminaire that offers a luminous focal point to any space. Combined with an oak ring base, Palla is also available as a table or floor luminaire.

Configurable variants available - Single, Duo, Trio or Rain. Remote driver or driver in base available. Available in two sizes - Palla 16 (6.3") or Palla 21 (8.3").

#### DETAILS

METAL FINISHES: ALUMINUM POLISHED OR BLACK CABLE FINISHES: GREY OR BLACK

PALLA 16: Ø6.3" 11 W 600LM

PALLA 21: Ø8.3" 16W, 890LM

120V 2700K CRI 90

DIMMING STANDARD: PHASE-CUT
1-10V DIMMABLE
\*DIMMING ALSO AVAILABLE VIA BLUETOOTH (CASAMBI).



### PALLA














### PALLA










## PALLA SUSPENSION UP ROUND 16 16 alu pol/grey CPA05-0 PALLA SUSPENSION UP ROUND 16 16 black/black CPA05-1



### **TECHNICAL SPECIFICATIONS**

Lamp holder LED

Mounting method ceiling-mounted (surface)
warmDIM Yes
Light emission direct
Light distribution symmetric
Luminaire luminous flux 600 lm
Colour temperature 2700-2200 K

Colour rendering index (CRI) > 90

Rated voltage (range) 220-240 V / 120 V

Power frequency 50/60 Hz

Power consumption (maximum) 11 W

Surface polished or powdercoat black Housing material aluminium, opaline glass Type of lamp control gear Driver

Ballast included Yes
Protection class I
Connection cable (number of cores) 3
Number of lampheads 1
Energy efficiency A - A++

Dimmable

Type of Dimmer Phase cutting (electronic)

Yes

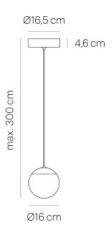
 Diameter
 160 mm

 Head adjustable
 No

 Height adjustable
 No

 Suspension length
 -/3000 mm

 Custom length
 Yes





## PALLA SUSPENSION IN 16 alu pol/grey PALLA SUSPENSION IN 16 black/black



220-240 V / 120 V

50/60 Hz 11 W

### **TECHNICAL SPECIFICATIONS**

Lamp holder LED

Mounting method ceiling-mounted (recessed)
warmDIM Yes
Light emission direct
Light distribution symmetric
Luminaire luminous flux 600 lm
Colour temperature 2700-2200 K
Colour rendering index (CRI) > 90

Rated voltage (range)
Power frequency

Power consumption (maximum)

Surface polished or powdercoat black
Housing material aluminium, opaline glass
Type of lamp control gear Driver
Ballast included Yes

Ballast included Yes
Protection class II
Connection cable (number of cores) 3
Number of lampheads 1
Energy efficiency A - A++

Dimmable Yes
Type of Dimmer phase rotary dimmer

 Diameter
 160 mm

 Head adjustable
 No

 Mounting depth
 60 mm

 Height adjustable
 No

 Mounting diameter
 68 mm

 Suspension length
 -/3000 mm

 Custom length
 Yes





# PALLA SUSPENSION DUO 17x17 16 alu pol/grey PALLA SUSPENSION DUO 17x17 16 black/black CPA02-0 CPA02-1





### **TECHNICAL SPECIFICATIONS**

Lamp holder LED

Mounting method ceiling-mounted (surface)

warmDIM Yes
Light emission direct
Light distribution symmetric
Luminaire luminous flux 2x 600 lm
Colour temperature 2700-2200 K
Colour rendering index (CRI) > 90
Rated voltage (range) 220-240 V / 120

Rated voltage (range) 220-240 V / 120 V
Power frequency 50/60 Hz
Power consumption (maximum) 2x 11 W

Surface polished or powdercoat black
Housing material aluminium, opaline glass
Type of lamp control gear Driver
Ballast included Yes
Protection class I

Connection cable (number of cores) 3
Number of lampheads 2
Energy efficiency A - A++
Dimmable Yes

Type of Dimmer phase rotary dimmer

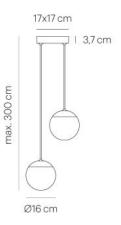
 Diameter
 160 mm

 Head adjustable
 No

 Height adjustable
 No

 Suspension length
 -/3000 mm

 Custom length
 Yes





## PALLA RAIN TRIO 30 16 alu pol/grey PALLA RAIN TRIO 30 16 black/black PALLA RAIN TRIO 30 16 alu pol/olive-sand-maroon CPA03-0 CPA03-1 CPA03-8







### **TECHNICAL SPECIFICATIONS**

Lamp holder LED

Mounting method ceiling-mounted (surface)

warmDIM Yes
Light emission direct
Light distribution symmetric
Luminaire luminous flux 3x 600 lm
Colour temperature 2700-2200 K
Colour rendering index (CRI) > 90

Rated voltage (range) 220-240 V / 120 V Power frequency 50/60 Hz

Power consumption (maximum) 3x 11 W

Surface polished or powdercoat
Housing material aluminium, opaline glass
Type of lamp control gear Driver

Ballast included Yes
Protection class I
Connection cable (number of cores) 3
Number of lampheads 3
Energy efficiency A - A++
Dimmable Yes

Type of Dimmer phase rotary dimmer

 Diameter
 160 mm

 Head adjustable
 No

 Height adjustable
 No

 Suspension length
 -/3000 mm

 Custom length
 Yes

